# San Diego Christmas Dance 2017

#### 1 **NEW YEAR JIG** J32 · 3/4L

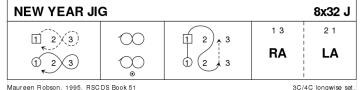
Maureen Robson: RSCDS LI 8 · Crib: Eric's E-cribs · Diagram: Keith Rose's Diagrams

- 1c parallel Fig8 on sidelines, 1c Rsh to 2c to start 1---
- Parallel Reels3 on sidelines, 1c Rsh to 2c to start, 1W 9-facing out at end 1W followed by P cast round 2W | dance between 2c 17-to M side ; cast round 2M to 2plx (2c up on [23-24])
- (2.1.3)25--1c+3c RHA ; 2c+1c LHA, 1W facing out at end.

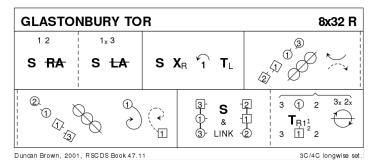
#### 2 **GLASTONBURY TOR** R32 · 3/4L

Duncan Brown: RSCDS XLVII 11 · Crib: Eric's E-cribs · Diagram: Keith Rose's Diagrams

- 1– 1c+2c set | 1/2 RHA ; 1c+3c set | 1/2 LHA (2x,3x,1)
- 1c set | cross RH ; cast up one (3c down) | turn LH to 9\_
- face 1cnr (pos) 1/2 diag Reel4 with 1cnrs, pass Lsh ; 1/2 diag Reel4 17– with 2cnrs, 1c curve R into facing lines of 3 across, 1M at top, 1W at bottom
- 25-All S&Link3 ; 1c turn RH 11/2 while{4} cnrs chase clw 1/2 round (2,1,3)



3C/4C longwise set.



23 1

S T₀

-3

-①

S

2-

₫

2-1)-3

 $S_2$ 

ல்ரில்

2 1<sub>x</sub> 3

(6)

3 MONYMUSK S32 · 3/4L

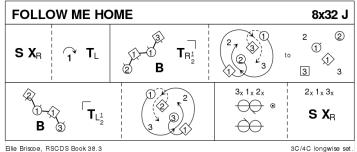
Preston (18C): RSCDS XI 2 · Crib: Eric's E-cribs · Diagram: Keith Rose's Diagrams

- 1c turn RH | cast off (2c up) ; 1c turn 11/4 LH into 1-1W+2c & 1M+3c set twice in lines across, but on 9\_ [11-12] 1c Petronella to opposite sideline ; all set twice on sidelines (2,1x,3)
- 17\_ 2c+1c+3c circle6 and back
- Reels3{6} on the sides (Rsh to 2cnr) | 1c cross (2,1,3) 25–

#### **FOLLOW ME HOME** J32 · 3/4L 4

Ellie Briscoe: RSCDS XXXVIII 3 · Crib: Eric's E-cribs · Diagram: Keith Rose's Diagrams

- 1c set | cross RH ; cast off (2c up) | turn ¾ LH 1-BiL with 1cnrs | 1/2 turn 1cnrs RH ; 1c followed by 9-1cnrs chase clw round 4cnrs to leave 1cnrs in exchanged places, and join LH to 2cnr, RH to P
- BiL with 2cnrs | 1/2 turn 2cnrs LH ; 1c followed by 17-2cnrs chase cclw, 1c crossing Lsh to 2plx facing out (3x, 1x, 2x)
- 25-1/2 Lsh Reels3 on the sidelines ; All set and cross (2,1,3)



MONYMUSK

Preston, 1786, RSCDS Book 11.2

 $\mathbf{T}_{L1^{1}_{4}}$ 

 $\mathbf{T}_{\rm R}$  '1

8x32 S

3C/4C longwise set

 $\mathbf{X}_{\mathsf{R}}$ 

#### SUSAN SCOTT OF SAN RAFAEL 5

R32 · 3/4L

David C Newitt: Let's All Dance Too · Crib: Eric's E-cribs · Diagram: Keith Rose's Diagrams

- 1c Fia8 round 2c 1-
- Mirror Reels3 on the sides, 2c start out and up 9\_
- 1c down the middle and up 17–
- 1c+2c Poussette (2,1,3) 25-

SUSAN SCOTT OF SAN RAPHAEL			8x32 R
1 2)	$\sim$		1 2
1 (2)	• 100	$\rightarrow$	Р

David Newitt, 1993, Let's All Dance Too

3C/4C longwise set.

#### 6 MAY YARKER'S STRATHSPEY S32 · 3/4L

Roy Goldring: RSCDS XLII 5 · Crib: Eric's E-cribs · Diagram: Keith Rose's Diagrams

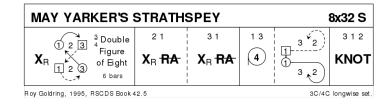
- 1- 1c cross RH and face out | 1c+3c ¾ of a double fig8 round 2c, 3c crossing up to start (to 3,2,1)
- 9- 2c+1c cross RH to sideline | ½ RHA ; 3c+1c repeat (to 1,3,2)
- 17- 1c+3c circle4 L, finish 3c in the sidelines and 1c NHJ facing down ; 1c dance down between 3c+2c, and cast up to 2pl (3c up)
- **25–** 3c+1c+2c the Knot (to 2,1,3)


Dedicated to May Yarker, awarded the RSCDS Scroll in 1995

#### 7 SLEEPY MAGGIE R32 · 3/4L

Alexander Bowman: RSCDS XI 5 · Crib: Eric's E-cribs · Diagram: Keith Rose's Diagrams

- 1- 1c+2c circle4 to the left ; 1c set | cast off (2c up)
- 9– 1c+3c RHA ; LHA, 1c finish facing 1cnrs
- 17– 1c set to and turn corners, finish facing 1cnrs
- 25- Reels3{6} with cnrs (Lsh to 1cnr), 1c cross RH (2,1,3).





A

3 11

~<sup>2</sup> S

LAMB SKINNET

S

2 1

2 1

Thompson, 1751, RSCDS Book 14.12

S

#### 8 LAMB SKINNET J32 · 3/4L

Thompson (18C): RSCDS XIV 12 · Crib: Eric's E-cribs · Diagram: Keith Rose's Diagrams

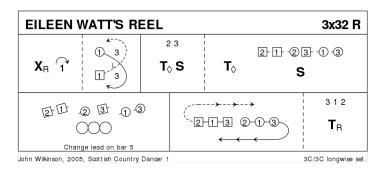
- 1- 1c set, cast off one place (2c up),  $\frac{1}{2}$  Fig8 up round 2c (2,1x,3)
- 9- Repeat with 3c (2,3,1)
- 17- 1c lead to above top (in{1}, up{2}, out{1}) ; set to P | cast off (3c down) (2,1,3)
- 25- 2c+1c R&L

If there is lack of space, 2c+3c may step down on [19-20], and 2c step up on [23-24]

### 9 EILEEN WATT'S REEL R32 · 3/3L

John Wilkinson: Magazine Dances 2005-2009 · Crib: Eric's E-cribs · Diagram: Keith Rose's Diagrams

- 1- 1c cross RH | cast (2c up) ; cross down LH between 3c and cast up (2,1,3)
- 9- 2c+3c petronella to midline and set ; 1c petronella to midline, 1W finishing between 2c facing down and 1M between 3c facing up | all set
- 17– 2W+1W, 2M, 3W, 1M+3M dance Reel4 on midline, the tandem pairs changing lead at the ends, 2M & 3W don't pass last Lsh but curve in to finish BtoB, all W facing up, M down
- 25– All chase clw to own side (3,1,2) ; All turn P RH

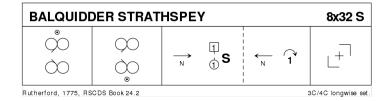


#### **10 BALQUIDDER STRATHSPEY** S32 · 3/4L

Rutherford: RSCDS XXIV 2 · Crib: Eric's E-cribs · Diagram: Keith Rose's Diagrams

1–	1c+2c+3c mirror Reels3 on the sides, 1c crossing
	down to begin

- 9– Repeat, 1c crossing back to own sides
- 17- 1c dance NHJ between 2c, face each other and set ; dance to top and cast off to face 1cnr (2c up)
- **25–** Turn CPCP (2,1,3)



8x32 J

21

RL

3C/4C longwise set

## **11 A CAPITAL JIG** J32 · 3/4L

Tine E MacKay: Magazine Dances 2005-2009 · Crib: Eric's E-cribs · Diagram: Keith Rose's Diagrams

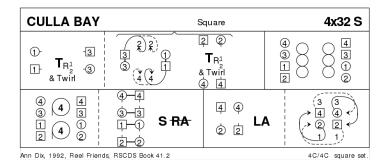
- 1– 1c+2c Set&Rotate, finish 1c facing 2c (2,1,3)
- 9- Rsh Reels3 on the sides
- 17- 1c set | turn ¾ RH ; 2c+1W & 1M+3c LHA (to 2,1x,3)
- 25- 1c set | turn ¾ RH ; 2c+1M & 1W+3c LHA (2,1,3)



### **12 CULLA BAY** S32 · 4S

Ann Dix: RSCDS XLI 2 · Crib: Eric's E-cribs · Diagram: Keith Rose's Diagrams

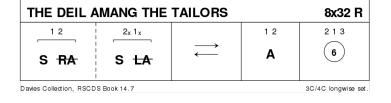
- 1- 1c+3c turn RH ½ with person opposite, face that person | twirl R and into opposite place; 2c+4c repeat this and face in while{4} 1c+3c (W leading) chase ¼ clw | curve into centre and swivel R to face out (1c facing 4pl and 3c facing 2pl)
- 9– Parallel Reels4 across
- 17- 2c+1c & 3c+4c circle4 L ; face other couple and set | 1/2 RHA, flowing into
- 25– 2c+4c LHA in the middle ; dance out passing same sex standing dancer on the side Rsh, and chase R (M leading) to 1pl/3pl (to 2,3,4,1).



### **13 THE DEIL AMANG THE TAILORS** R32 · 3/4L

RSCDS XIV 7 · Crib: Eric's E-cribs · Diagram: Keith Rose's Diagrams

- 1- 1c+2c set, ½ RHA ; set, ½ LHA
- 9- 1c lead down the middle and up, 2c step in for
- 17– 1c+2c Allemande
- 25- 2c+1c+3c circle6 and back.



Produced by the SCD Database <a href="http://my.strathspey.org/dd/">http://my.strathspey.org/dd/</a> on 20 October 2017, 03:03